
Gateway FS

Energy Market Update, March 5, 2025



NYMEX Prices

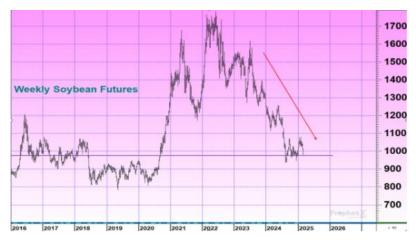
Product	Month	Close	Wk. Change
Crude Oil	Apr 25	66.31	-2.31
RBOB Gas	Apr 25	2.1370	+0.1881
NYH ULSD	Apr 25	2.2408	-0.1035
Nat. Gas	Apr 25	4.450	+0.544

Market Comments: Crude oil prices traded to a low of \$65.22 in the nearby contract.

It proved to be an interesting day of trade on Wednesday, as the markets traded sharply lower, which resulted in oil prices touching their lowest price since September, on prospects for a global trade war that could dent demand and plans by major oil producers to begin unwinding output cuts next month.

In other news, Ukraine's largest private energy company is discussing with U.S. suppliers bringing more natural gas to Europe as part of a broader expansion.

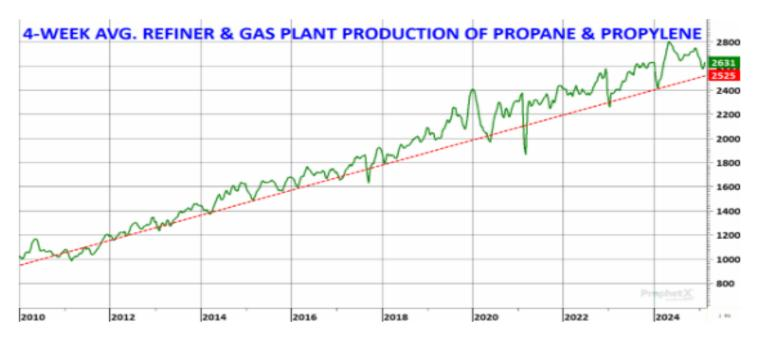
The trade also took note of the weekly DOE numbers, which came out mid-morning and showed a decent build in crude oil of 3.6 million barrels over last week. However, both gasoline and distialte fuel had small draws. As for the propane industry, a 2.9 million barrel draw was reported, which was anticipated considering recent cooler temperatures.



The energy markets are not the only ones feeling the effect of tariffs; so are the corn and soybean markets.

- In early February, soybean prices peaked at \$10.80.
- Then, the trend shifted lower, and the downside was accelerated following the new tariffs on Canada, Mexico, and China.
- This week, soybeans put in a near-term low at \$9.82, a drop of almost \$1.00 since the February high.
- The next downside support comes at the December 2024 low of \$9.45.

		<u>Cr</u>	<u>ude</u>			Gas	<u>oline</u>		<u>Distillate Fuel</u>				
	Change	Takal	<u>3-Yr.</u>	<u>5-Yr.</u>	Change	<u>Total</u>	<u>3-Yr.</u>	<u>5-Yr.</u>	Chamas	Tabal	<u>3-Yr.</u>	<u>5-Yr.</u>	
		<u>Total</u>	Avg.	Avg.	Change		Avg.	Avg.	Change	<u>Total</u>	Avg.	Avg.	
EIA	3.6	433.8	434	449	-1.4	246.8	219	224	-1.3	119.2	115	121	
Est.		+6.600)/+1.900			+2.000	/-2.600		+2.000/-4.300				
Propane		Total	48.7	-2.9	М	idwest	10.4 -0	.7	Gulf Coast 31.9 -1.0				
API	Crude	3.3	Cushing	0.0	G	asoline	2.8		Dis	tillates	-2.7		



As the fast-approaching end to the winter heating season nears, a quick glance at propane production levels is in order as the LP market shifts from winter draws to spring fills.

 Elevated US propane production levels at US natural gas (NG) processing plants and refineries could help to rebuild inventories and potentially soften prices in the coming months.

The four-week average LP production last week was reported to have increased by 38,000 bbls/d or 1.5% to a five-week high at 2.63M bbl/s, according to the latest data from the DOE.

- Four-wk. avg. propane levels reached a record high at 2.8M bbls last May as elevated natural gas
 production levels and refinery output boosted output.
- In addition, weekly average production levels have been above 2.5M bbls/d for nearly a year.
- Further, four-week. avg. LP production levels have been above 2.4M bbls/d for nearly two years.
- Propane production levels have increased steadily for the past 15 years.
- Rising export levels and strong domestic demand to refill inventory ahead of next year's drying and winter heating season could help further elevate production levels in the coming months.

Why it matters: Although propane inventory levels appeared to poised to end the winter heating season at a more than three-year low, elevated production levels could rapidly refill storage levels in the coming months and trigger a price pullback

OPEC Production Increases

Country		2025								2026									Required Production
	Apr	May	Jun	Jul	Aug	Sep	Oct	Nov	Dec	Jan	Feb	Mar	Apr	May	Jun	Jul	Aug	Sep - Dec	Level as per 37 th ONOMM (1)
Algeria	911	914	917	919	922	925	928	931	934	936	939	942	945	948	951	953	956	959	1,007
Iraq	4,012	4,024	4,037	4,049	4,061	4,073	4,086	4,098	4,110	4,122	4,134	4,147	4,159	4,171	4,183	4,196	4,208	4,220	4,431
Kuwait	2,421	2,428	2,436	2,443	2,451	2,458	2,466	2,473	2,481	2,488	2,496	2,503	2,511	2,518	2,526	2,533	2,541	2,548	2,676
Saudi Arabia	9,034	9,089	9,145	9,200	9,256	9,311	9,367	9,422	9,478	9,534	9,589	9,645	9,700	9,756	9,811	9,867	9,922	9,978	10,478
UAE	2,938	2,963	2,989	3,015	3,041	3,066	3,092	3,118	3,144	3,169	3,195	3,221	3,246	3,272	3,298	3,324	3,349	3,375	3,519
Kezekhstan	1,473	1,477	1,482	1,486	1,491	1,495	1,500	1,504	1,509	1,514	1,518	1,523	1,527	1,532	1,536	1,541	1,545	1,550	1,628
Omen	761	764	766	768	771	773	775	778	780	782	785	787	789	792	794	796	799	801	841
Russia	9,004	9,030	9,057	9,083	9,109	9,135	9,161	9,187	9,214	9,240	9,266	9,292	9,318	9,344	9,371	9,397	9,423	9,449	9,949